

GLOBAL BIOCHAR MARKET REPORT

2023 Study Results Summary

Myles Gray, U.S. Biochar Initiative **Wendy Lu Maxwell-Barton,** International Biochar Initiative







Introduction: Why this? Why now?



Market Report Goals

- Provide a better understanding of the biochar industry and its value to better engage with the industry but also with policymakers, investors, and observers
- **2. Develop reliable estimates** for key industry data: production, growth, revenue, etc.
- **3. Generate data and direct feedback** around how biochar organizations can better serve the industry
- **4. Track long-term** industry trends
- 5. Create a **Feedback mechanism** between industry and biochar organizations

Study Methodology

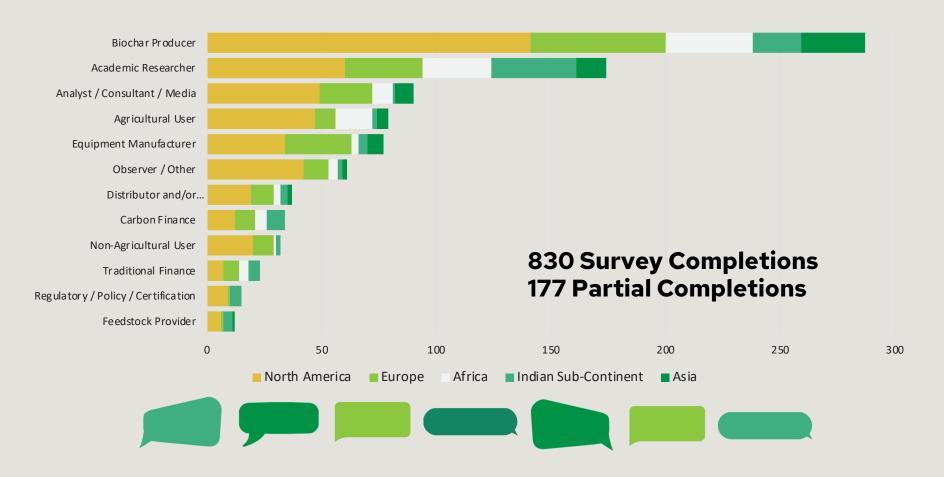
- Jointly funded and supported by USBI and IBI
- Survey led by Capasiti Consulting, a market research firm
- Survey questions developed by project team
- Web survey in field from Nov 6 to Dec 5, 2023
- Survey marketing led by IBI and USBI communications teams
- In depth web survey results completely anonymized and regionalized
- Interviews conducted to contextualize results
- Global production estimates:
 - Subtracted self-reported biocoal production
 - Completed limited quality control of anonymized data to remove obvious errors





Survey Respondents

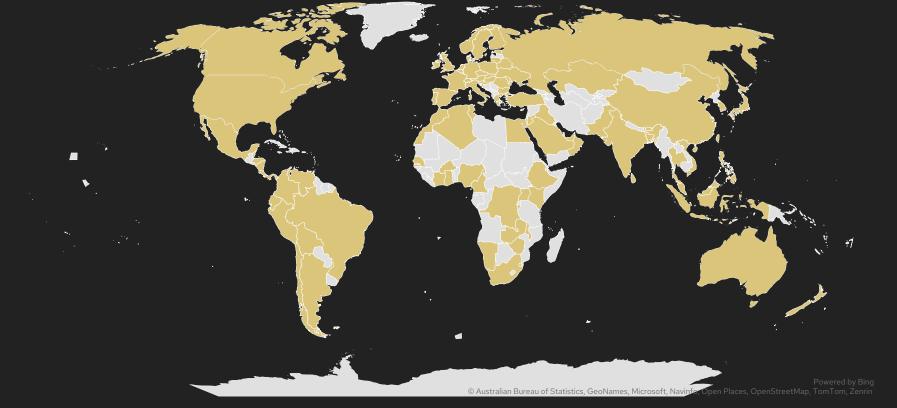






Countries Represented in Respondents





Topline Results

- **1.** Biochar continues to lead the way in delivering durable CDR with global production of at least 400,000 tonnes of biochar annually.
- **2.** CDR markets for biochar are thriving, but many biochar producers do not participate in the VCM
- **3.** Markets for biochar are growing, but developing high quality markets for physical biochar is becoming the leading obstacle to growth in the industry.

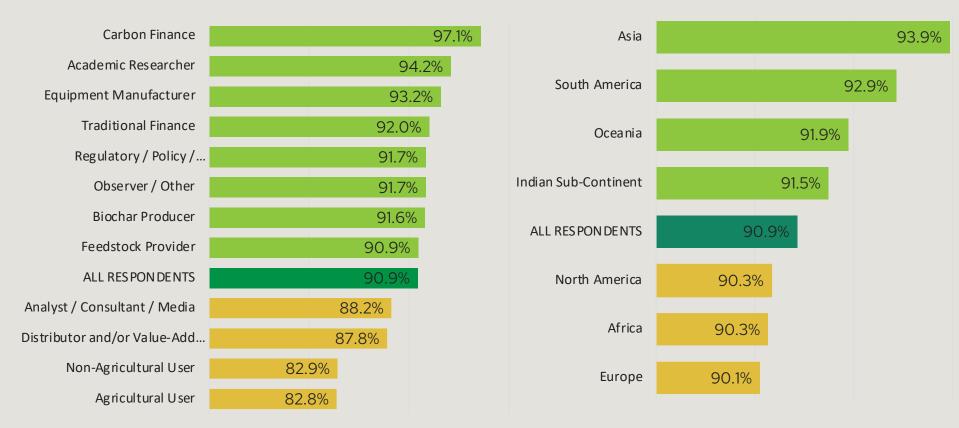


- **4.** A wide range of production technologies and business models are employed by biochar producers. Building an industry that works for all types is a key need.
- **5.** The industry is engaged with biochar organizations, and expects these organizations to focus on:
 - Developing end-use markets and standards for physical biochar
 - Advocating for biochar in the CDR space and in governmental policy
 - Supporting biochar companies to improve access to capital and grants



Industry Optimism



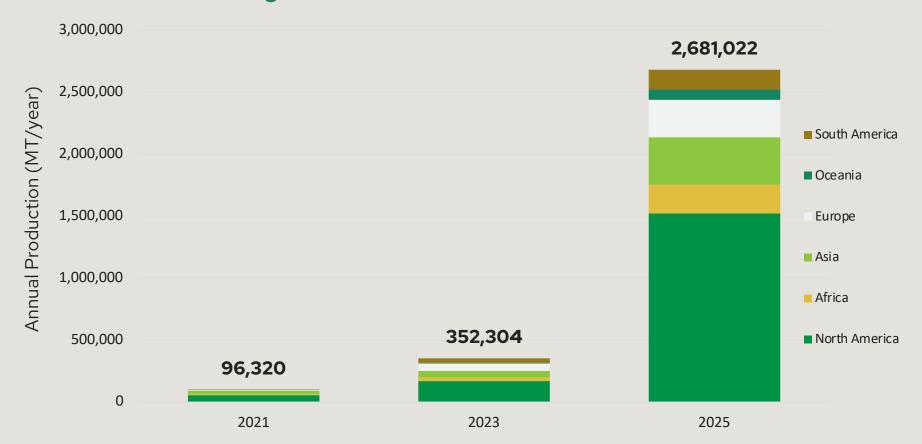


Percent respondents very or somewhat optimistic



Industry Growth: Global Production

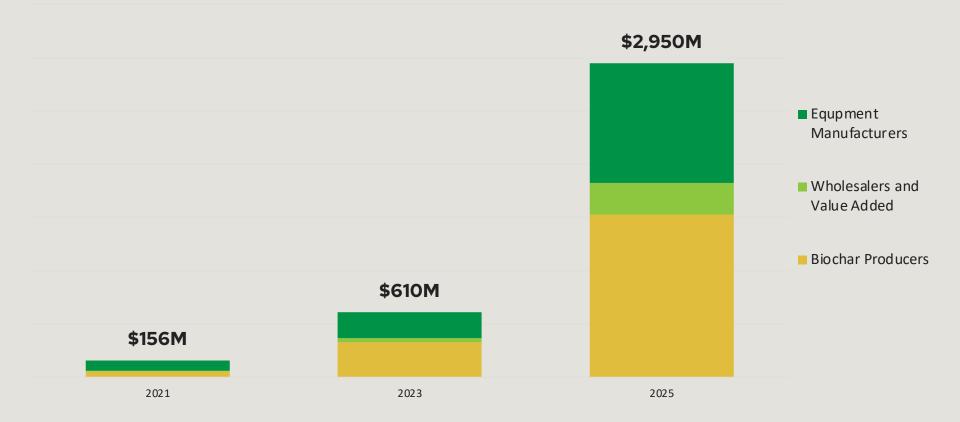






Industry Growth: Economic Value



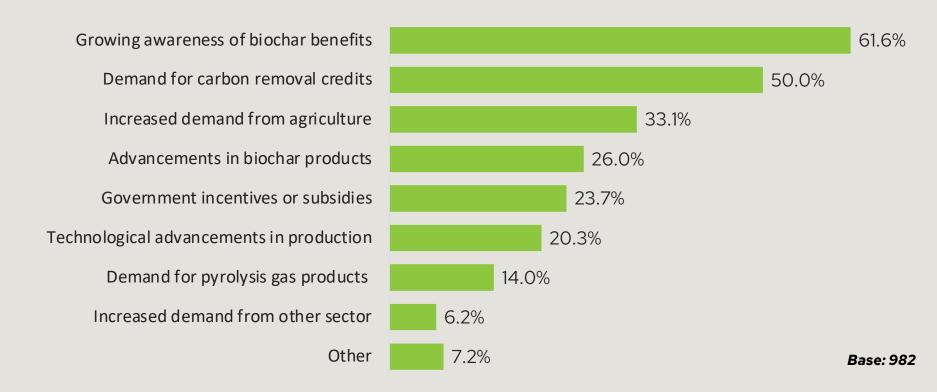




Industry Growth: Key Drivers



What are the key factors driving growth of the industry? (Select top 3)

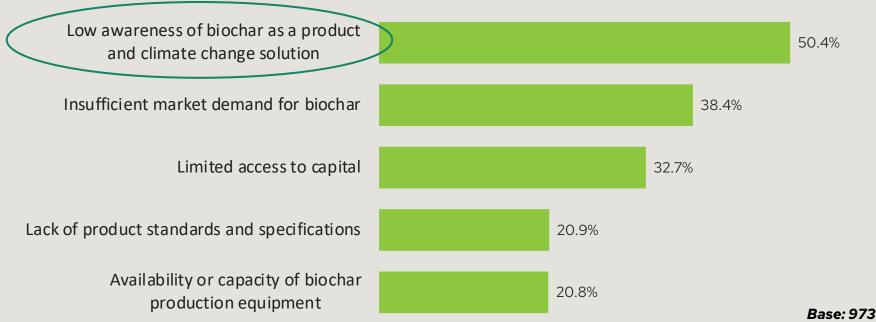




Awareness of Biochar



What are primary challenges or obstacles for the industry? (Select top 3)





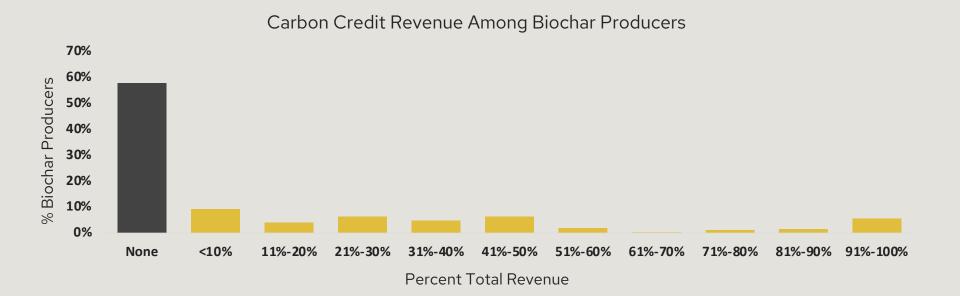




50.0%

#2 Growth Factor







Voluntary Carbon Markets: Perceptions USBI? & Anticipated Role in VCM



Perception of Biochar's Market Credibility in Carbon Trading

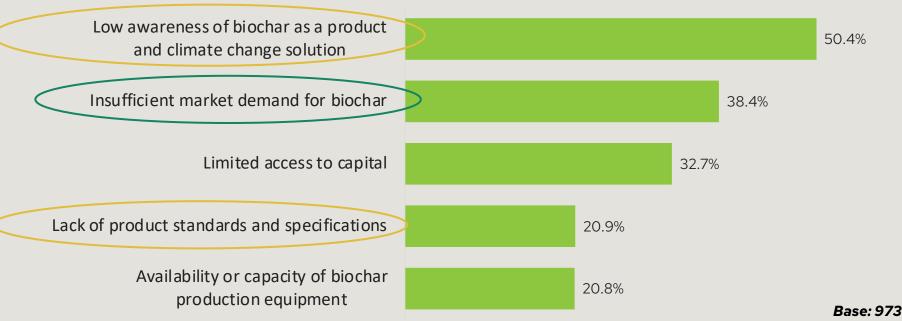








What are primary challenges or obstacles for the industry? (Select top 3)

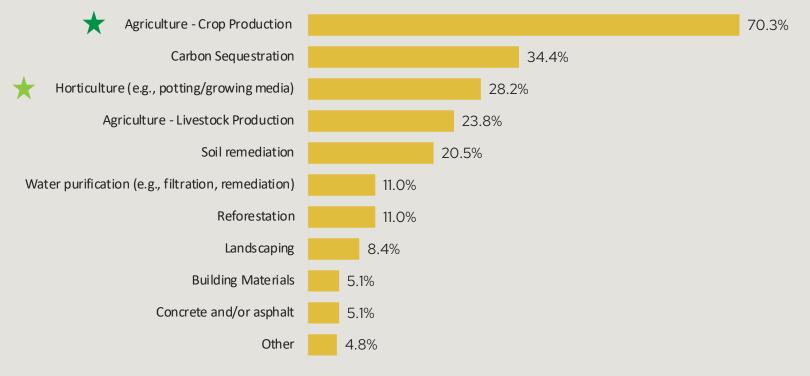




End Use Markets: Agricultura and Soil Amendment Are Leading the Way



End Use Markets Reported by Producers

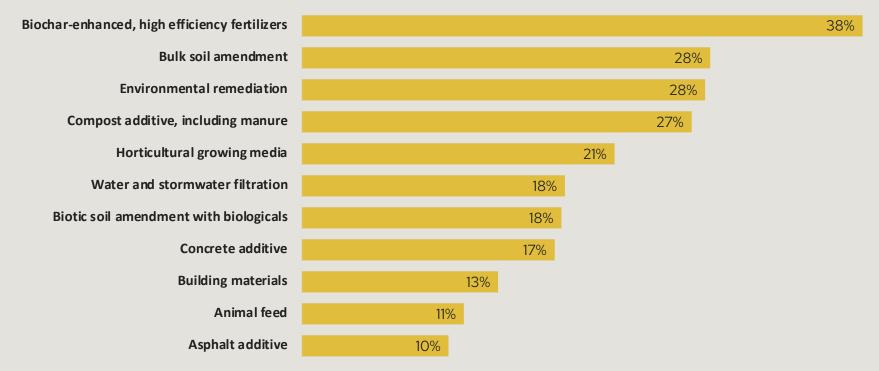






End Use Markets: Other Ag and Material End Uses are Growing

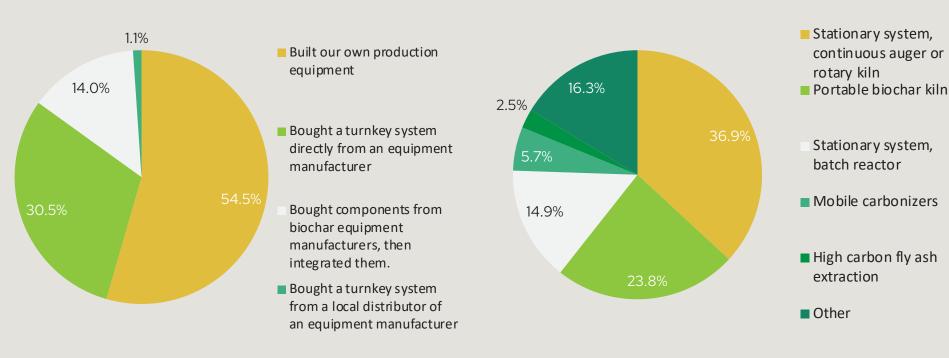
Prioritizing End Use Markets: Strategic Focus for IBI and USBI





Producer Focus: High Diversity in Production Types & Sizes

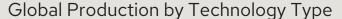


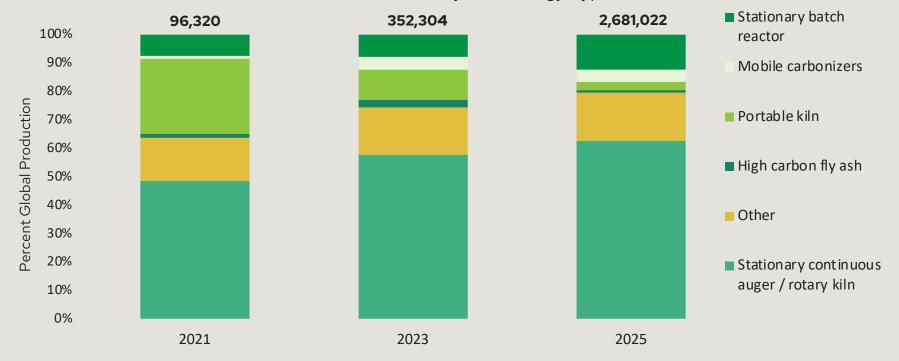










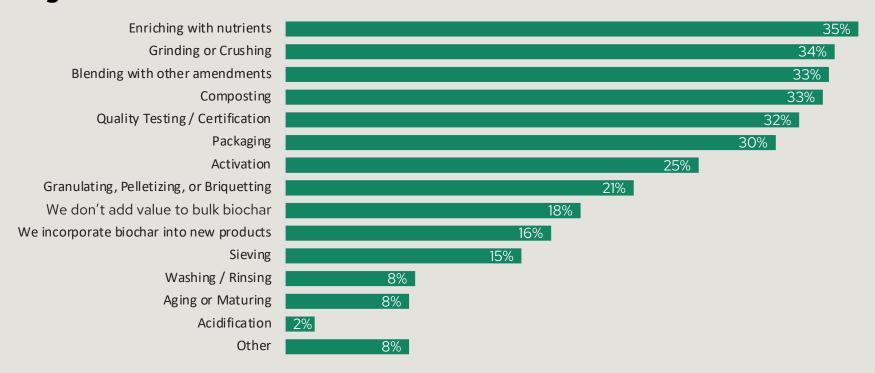








Adding Value to Raw Bulk Biochar

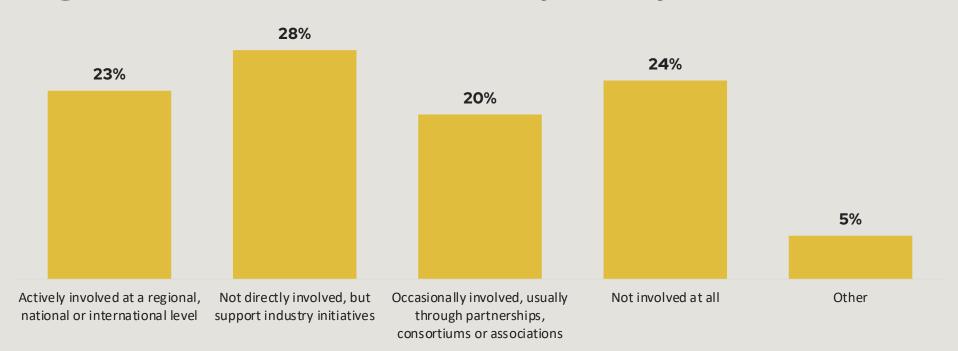








Organization's Involvement in Biochar Industry Advocacy and Promotion

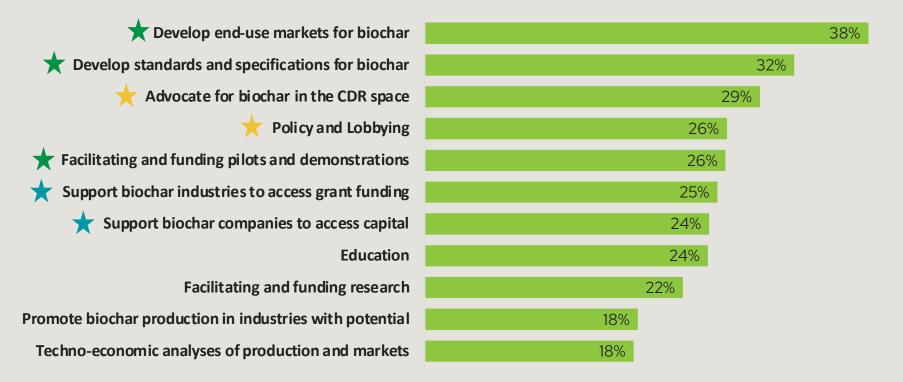




Biochar Associations: Key Priorities



Strategic Focus Areas for Biochar Organizations









What's Next

Report Release: March 2024

Accompanied by

- Data slide deck with full data analysis
- PR campaign to support report coverage in the media
- Integration with global CDR datasets

Future Surveys:

- Annual survey in fall
- Topic area surveys to gather key insights



USBI to Refocus on:

- 1. Growing biochar markets
- 2. Developing standards
- 3. Supporting biochar in CDR space
- 4. Facilitating and supporting increased investment and grants